繼 Webinar

Student, Faculty, and Administrator Perspectives on Evolving Digital Learning in the Community College

April 21 | 2:00 p.m. ET



Jeff Seaman Lead Researcher and Director, Bay View Analytics



Karen Stout
CEO, Achieving the Dream



Justin Dammeier
Executive Director of
Education Technology, Ivy Tech
Community College





Digital Learning Pulse Survey Spring 2020 – Spring 2022



The Research: Partners















PHI THETA KAPPA **HONOR SOCIETY**



Introduction to Bay View Analytics

Bay View Analytics, formerly known as Babson Survey Research Group, offers a comprehensive suite of consulting services in survey design and statistical research. Our services build on nearly two decades of research design, sampling, survey design, and statistical analysis expertise.



Jeff Seaman, Ph.D. *Director*



Julia Seaman, Ph.D. Director of Research

WE HAVE CONDUCTED HIGHER EDUCATION SURVEYS FOR OVER A DECADE WITH MORE PLANNED

	Spring 2020	Summer 2020	Fall 2020	Spring 2021	Fall 2021	Spring 2022
Pulse Surveys						

- April 2020: 897 faculty and administrators, 672 institutions from 47 states.
- August 2020: 887 faculty and administrators, 597 institutions from 45 states.
- December 2020: 1,702 faculty and administrators, 1,204 institutions from 50 states.
- April 2021: 1,286 faculty and administrators, 1,469 students, 856 institutions from 47 states.
- October 2021: 2,080 faculty and administrators, 2,266 students, 1,386 institutions from 50 states.
- April 2022: 1,283 faculty and administrators, 2,285 students, 1,181 institutions from 50 states.



SAMPLE AND RESPONSES

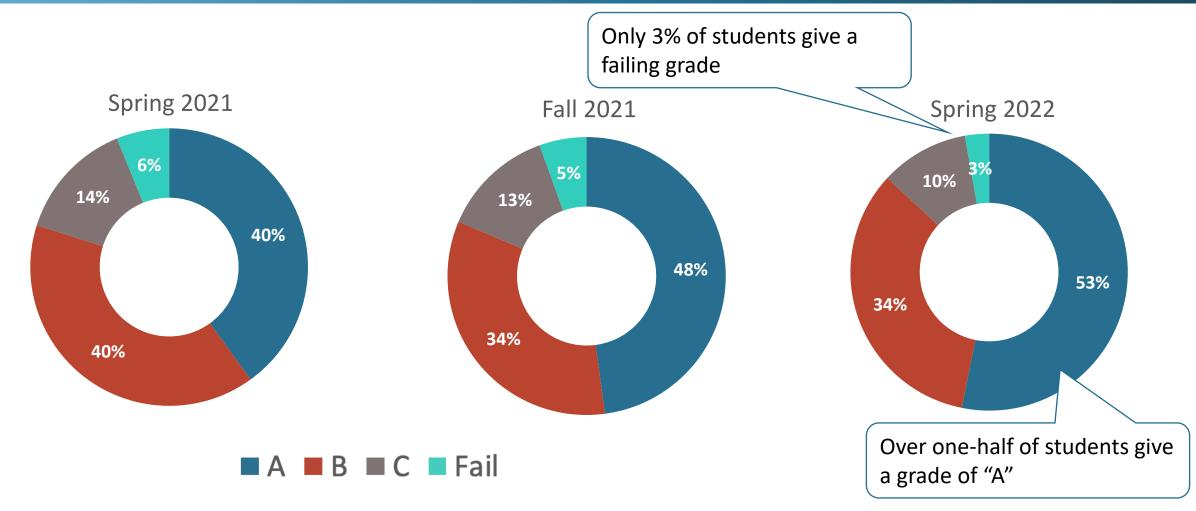
The results presented in today's presentation focus only on two-year institutions.

- Spring 2022: 1,246 two-year students and 441 two-year faculty and administrators.
- Fall 2021: 1,279 two-year students and 855 two-year faculty and administrators.

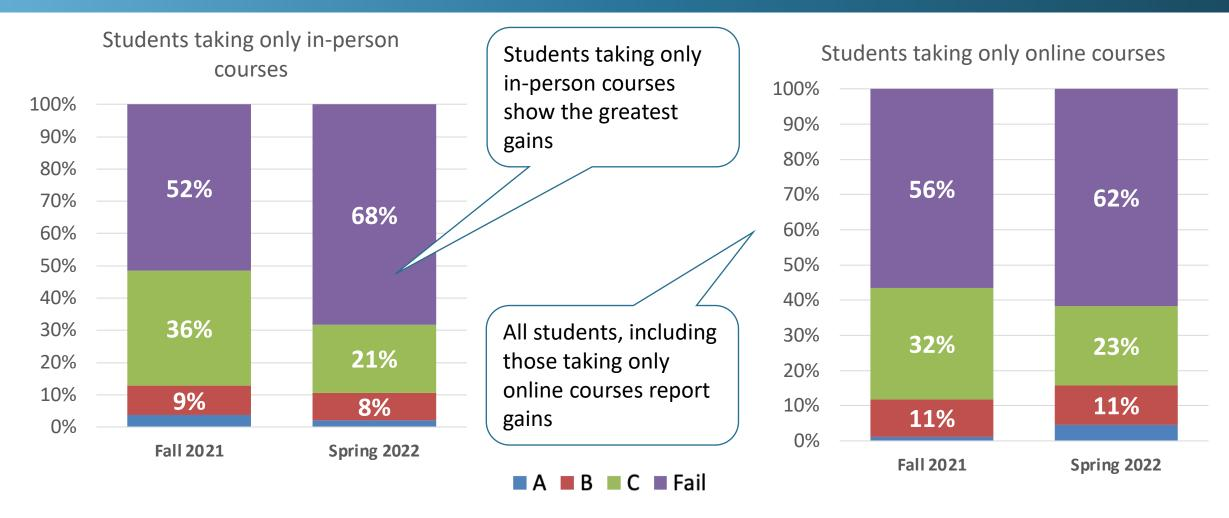
TRACKING THE STUDENT PULSE

- 1. How well are courses meeting the needs of students?
- 2. What types of courses do students desire for their future education?
- 3. How effective are institutional support services in helping students deal with their most critical barriers?

1. How Well Courses Meet Educational Needs



How Well Courses Meet MY Educational Needs





2. Desires for Future Course

Students prefer to keep fully online courses post-pandemic.

Student: What are your preferences for your post-pandemic academic experience?

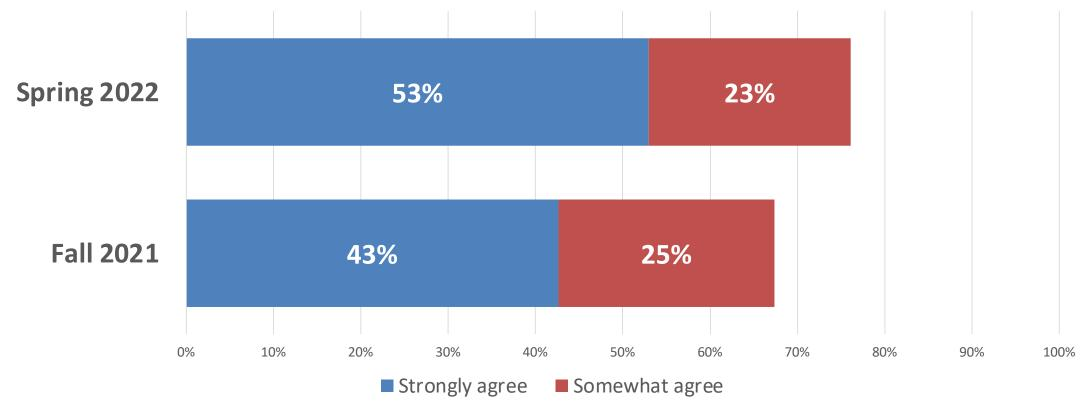


THE OPTION TO TAKE SOME OF MY COURSES IN A FULLY-ONLINE FORMAT

43%

EVEN STRONGER DESIRE FOR ONLINE COURSES

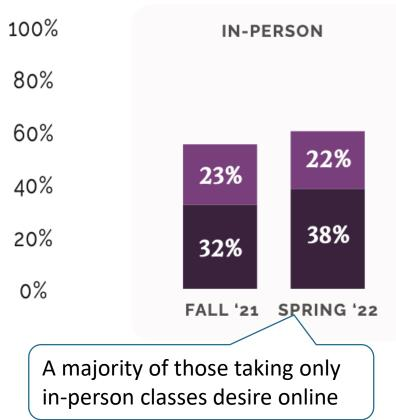
Students: Take some of my courses as a combination of in-person and online instruction

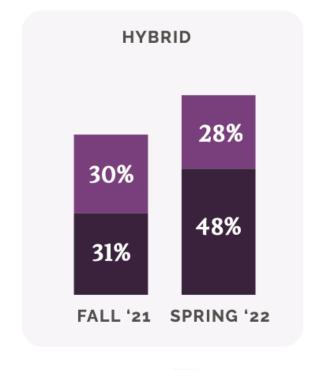




DESIRE FOR ONLINE COURSES IS PERVASIVE

Students: The option to take some of my courses in a fully-online format by current instruction mode







STRONGLY AGREE





3. Barriers for Students

What are the barriers for students?

Stress remains the single most pressing issue for two-year students.

Fall 2021: Students reporting that issues caused "A great deal" of a problem for them



50% FEELINGS OF STRESS

33%
LEVEL OF MOTIVATION



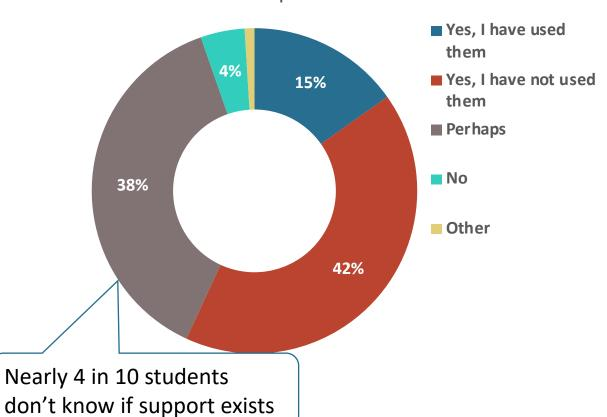
31% FINANCIAL ISSUES



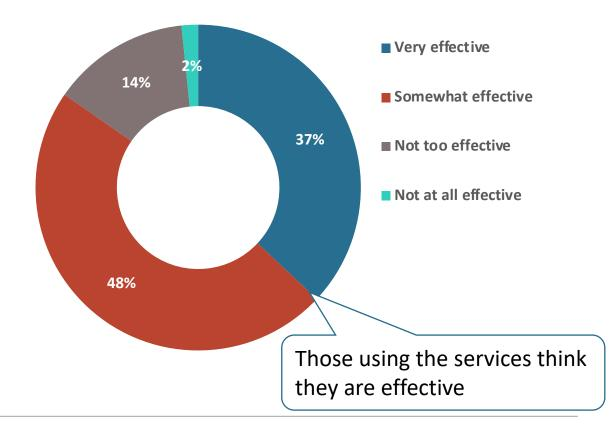
29%FAMILY OR HEALTH
ISSUES

INSTITUTIONAL SUPPORT FOR STUDENTS

Does your institution provide support services for students to help them deal with stress?



How effective are your institution's support services for students to help them deal with stress?



Bay View Analytics®

DISCUSSION



Karen A. Stout, EdD, MBA
President and CEO
Achieving the Dream



Justin Dammeier, M.Ed Executive Director, Educational Technology Ivy Tech Community College



Sarah Gido
Student
Community College of
Beaver County



Joshua Kim, PhD (Moderator)
Director of Online Programs
and Strategy
Dartmouth College

Resources:

- https://info.cengage.com/LP=5443 (infographic, survey results)
- https://www.bayviewanalytics.com/
- https://www.achievingthedream.org
- https://www.ccbc.edu/
- https://www.ivytech.edu
- https://www.cengage.com/institutions/



Thank you!

